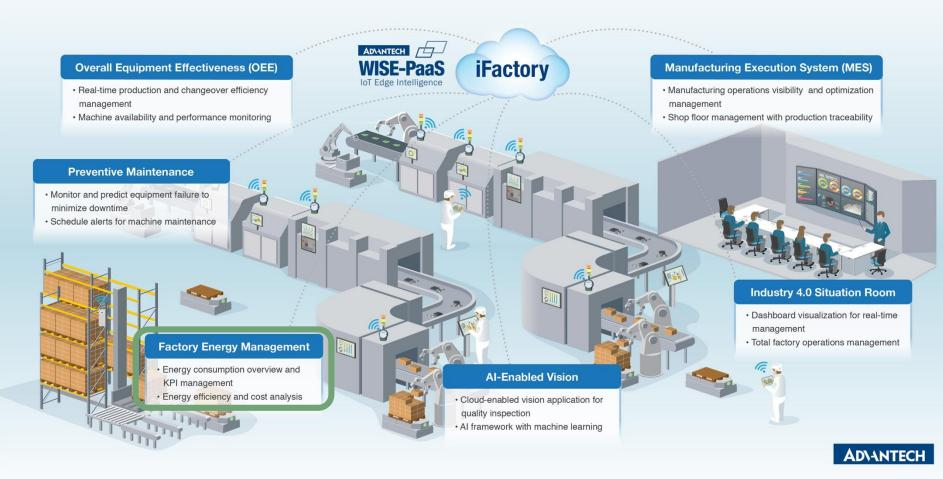


iFactory SRP Solution Factory Energy Management Solution (FEMS SRP)

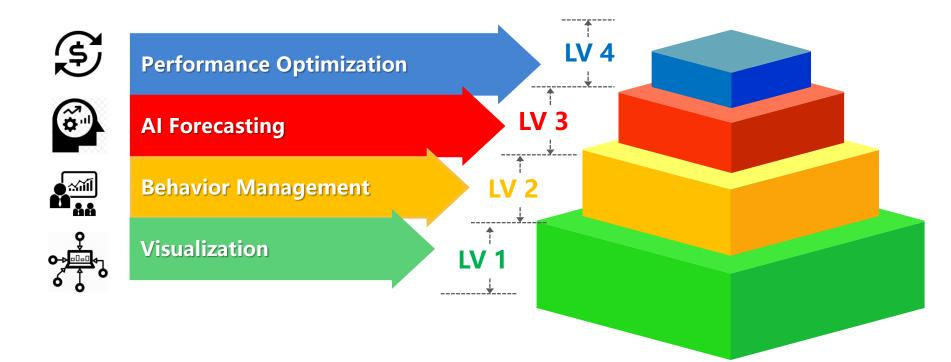
Cologne Chen BDM of iFactory PD Oct 8th 2019



iFactory Solution Ready Packages 2.0



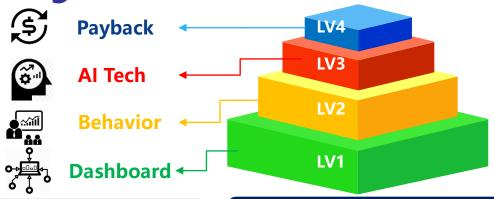
4 Progress for Factory Energy Saving





FEMS Factory Energy Management Solution





Organization



LV4 ROI Evaluation

LV3 Demand forecasting

LV2 Target Setting

LV1 Distribute cost

Production





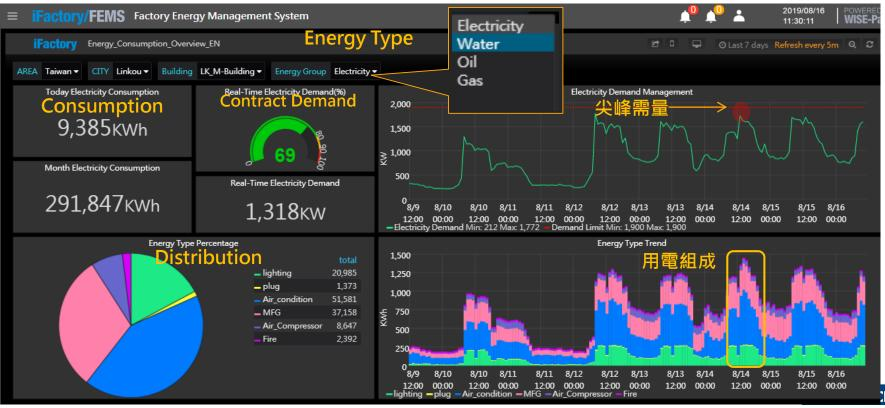
Facility





FEMS SRP - Energy Consumption Overview

Energy overview, one page to describe whole picture of factory energy, provides quick selected area to show various type of energy, real-time demand and breakdown consumption.



FEMS SRP - Production Cost Calculation per Unit

Per unit cost allows users get the energy ratio of value/yield/bill... sort of energy related data to review how the production efficiency is online.



FEMS SRP – Alarm analytics

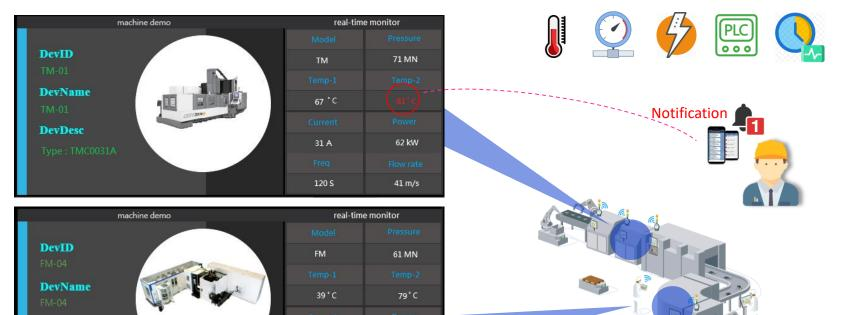
Factory alarm analytics

This dashboard help user check alarm record by Type/Times/Frequency/Risk. Facility maintain staff can capture frequent issue and dig out the root cause.

Factory EMS_Alert_list_EN		e 0 🖵	O Last 7 days Refresh every 5m Q	a c					
Area Taiwan ▼ City Linkou ▼ Building	g LK_M-Building - Alert Type All	-							
Alert Frequency		Alert Type Analysis							
10			Alert Type	Frequency	¢				
<u> </u>			Gas Consumption	6					
51			Oil Consumption	6					
0 8/17	8/18 8/19 8/20 8/21	8/22 8/23	Oil Demand	24					
– Gas Consu Water Ben	mption — Oil Consumption — Oil Dema	nd — Water Consumption	Water Consumption	6					
Alert List									
Area Name 🔶 City Name 💠	Building Name 🕴 Alert Type	Standa	ard Value 🔶 Actual Value	Log Time	÷				
Taiwan Linkou I	LK_M-Building Water Cons	umption 0	4,594	2019-08-17 08:00:00					
Taiwan Linkou I	LK_M-Building Oil Consum	ption 0	4,884	2019-08-17 08:00:00					
Taiwan Linkou I	LK_M-Building Gas Consum	nption 0	1,627	2019-08-17 08:00:00					
Taiwan Linkou I	LK_M-Building Water Cons	umption 0	1,258	2019-08-18 08:00:00					
Taiwan Linkou I	LK_M-Building Oil Consum	ption 0	2,202	2019-08-18 08:00:00					
Taiwan Linkou I	LK_M-Building Gas Consun	nption 0	427	2019-08-18 08:00:00	N -				

FEMS SRP - Device Monitoring

Device Monitoring by FEMS can easily integrate multi-type sensors or PLC. Real-time monitor process data from machine, supported live notification for troubleshooting.



81 kW

37 m/s


15 A

10 S

DevDesc

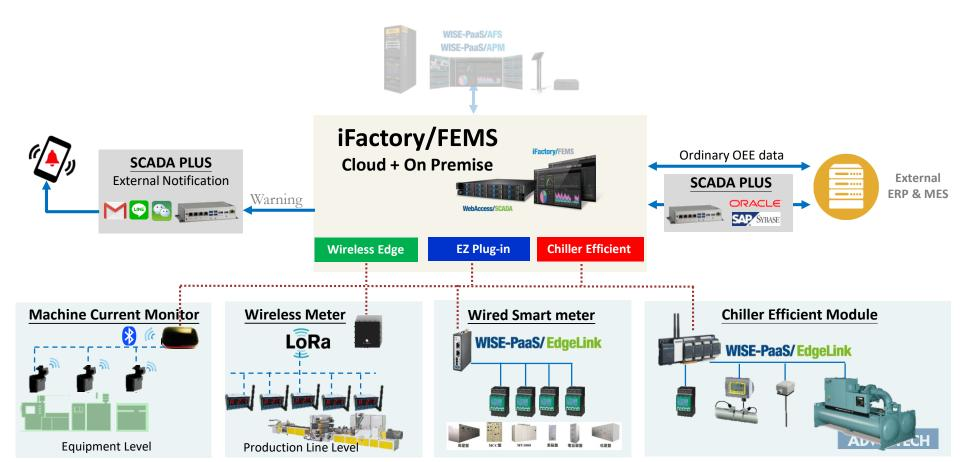
AD\ANTECH

Total Dashboard



FEMS SRP with Multiple Edge

For Machine/Equipment/Facility/Wire& Wireless meters



FEMS SRP Server





- Up to **200** Edge devices linkage
- SCADA **5000** tags linkage
- (P/N:SRP-IFS420-M77F01A + 32OTLFEM0001A0)

Enterprise Server



- Up to 2000 Edge devices linkage
- Unlimited SCADA tags linkage
- (P/N:SRP-IFS420-M82F01A + 32OTLFEM0002A0)



Cloud Server

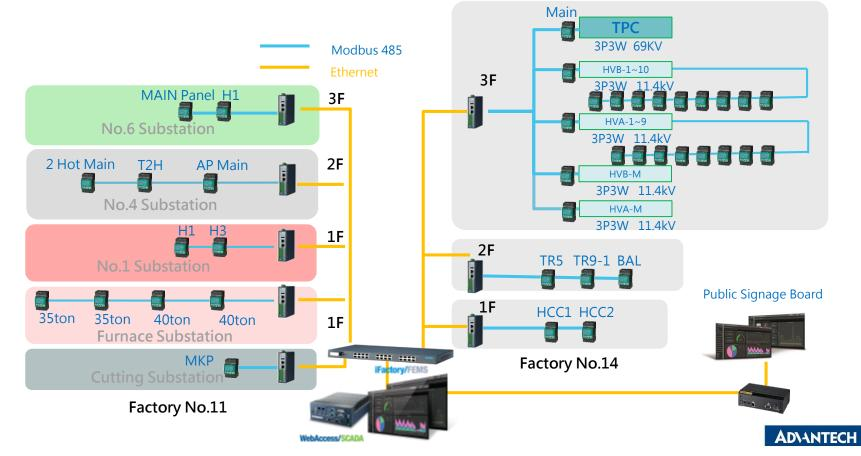


- Support 100 Edge devices linkage(Entry Plan)
- (P/N:9803WPEM01)



Wired Case for FEMS:

In a electronic assembly manufacturer



Route to Intelligent Factory

Future-ready Integration

Support other SRP integration and enhance expandability in the further

T

Efficiency Improvement

Monitor equipment performance

KPI Management

Assist KPI setting and assess achievement easily.

Visualization

Data acquisition and analysis in real time

Energy Yield Ratio

By saving waste and improving production

7-10%



Tech Training & AE support

Stage1st: Entry Level training

Edge to Computing server Deployment & customized by standard tool

Stage 2nd: Advanced Level training

DB application, Micro-service developing , Dashboard SQL programming.

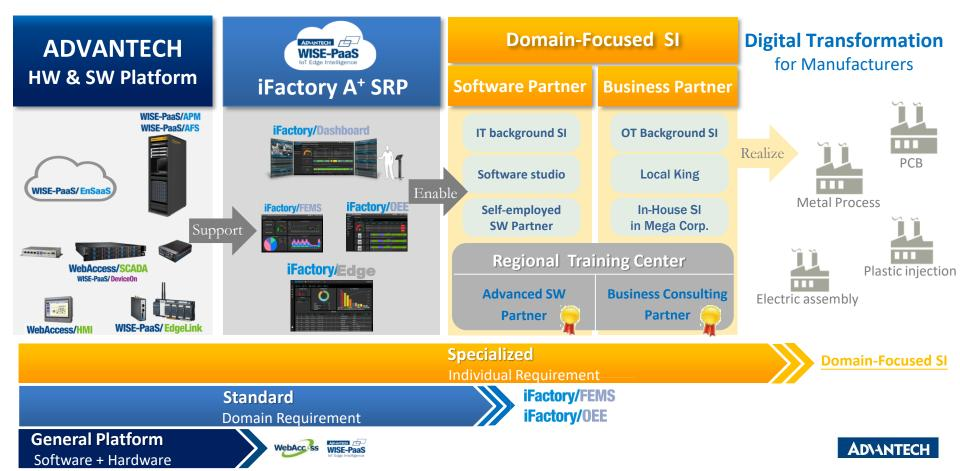
Entry Training Advanced Training Report / Notification Notification Dashboard Dashboard Dashboard Dashboard APP APP APP APP SRP SW Architecture SRP APP SRP On-premises & Cloud server

iFactory SRP Apply Engineer Team (G. China + Japan + ASEAN)

iFactory SRP	Great China	Japan	Malaysia	Singapore	Thailand	Vietnam
Team member	Eden.Sun	Alger.Tan	Eden.Sun	Eden.Sun	William1.Lin	Alger.Tan



Value Chain of iFactory Business iFactory 生態價值鏈



Go Together, We Go Far and Grow Big

