Cloud-Enabled Edge Gateways for Industrial IoT

Powering Edge Intelligence with Advantech WebAccess/TagLink



Machine-to-Intelligence (M2I) Ensures Future Business Success

In the Industrial IoT era, companies are seeking solutions that can help them to utilize data analytics to raise service levels, create better products, and reduce operational costs. Ideally, the first step is the digitalization of assets. This means that increasingly more data need to be analyzed, and both the volume and diversity of such data from different equipment are also increasing. Equipment manufacturers, owners, and maintainers require an easy and reliable way to collect equipment data from field sites. Advantech WebAccess/TagLink provides a solution for M2I. Without frequent on-site maintenance and service trips incurring time and financial costs, users will be able to monitor critical assets, track equipment performance, receive alarm notifications in the event of a problem, and perform system management and configuration using handheld devices. Thus, costs can be substantially reduced and field equipment and facilities can be better monitored and controlled.



Optimizing Efficiency with Connected Equipment

For industrial boilers, air compressors, chillers, power distribution cabinets, and other equipment, Advantech WebAccess/TagLink serves as a hub for data acquisition, data storage, alarm notification, data reporting, and other functions, maximizing equipment efficiency with reliable data.



"Click-and-Go" Cloud **Access Deployment**

Advantech WebAccess/TagLink Studio offers a "clickand-go" function for sending data to the cloud. Acquired data can be easily and effortlessly uploaded for analysis and visualization to serve as a more useful reference for management.

• Equipment status monitoring



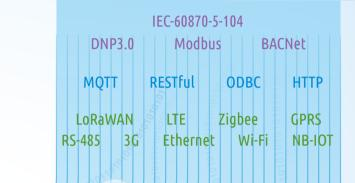
- Leasing equipment management
- Pump status monitoring
- Flow pressure monitoring
- HVAC system operating status analysis
- Granary monitoring

Microsoft Azure









Integrating Equipment Data into Cloud Middleware with Secure Data Conversion

In the industrial IoT era, the requirements for connecting equipment are becoming increasingly more diverse and complex. Advantech WebAccess/TagLink Studio supports data conversion, which enables equipment used in mass production, such as programmable logic controllers (PLCs), sensors, inverters, and so on, to be directly integrated with SCADA, manufacturing execution systems (MESs), and ERP systems, thus facilitating equipment operation and maintenance.





Urban

- Air quality monitoring
- Flood control system
- Levee monitorin
- Wastewater syste
- Hazardous materials control



Factory Environment

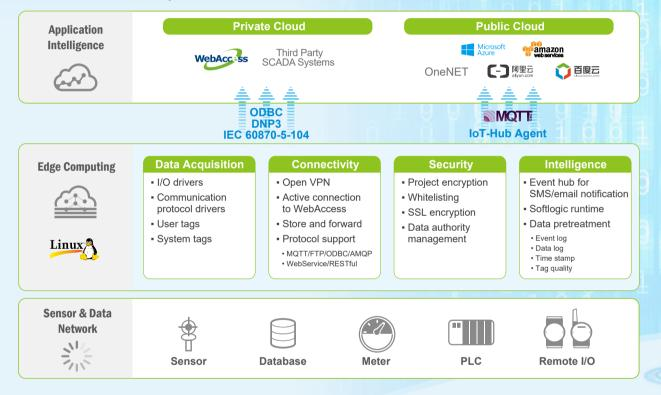
- Energy management
- Wastewater discharg
- Continuous emission monitoring systems
- Volatile organic compound

Industrial IoT Data: From the Field to the Cloud

Before the data are ready for analysis, they must undergo several stages of processing. Without complicated and time-consuming programming, Advantech WebAccess/TagLink organizes the acquired data for the cloud. The data need to be pretreated and sent to server/cloud securely and using specific protocols. Advantech WebAccess/TagLink studio provides an efficient interface that allows you to perform this complex task with just several clicks.

Advantech WebAccess/TagLinkRuntime Kernel Architecture

Advantech WebAccess/TagLink is equipped key functionalities for edge applications. With the integrated abilities of downlink for data acquisition and uplink with connectivity, security, and intelligent functionalities, sending field data to the cloud becomes an easy task.



Advantech WebAccess/TagLink Studio

- Administer all gateways that support Advantech WebAccess/TagLink
- Gateway status monitoring
- Event alert configuration
- Cloud access rights administration
- Custom integration
- Supports both 32- and 64-bit Windows
- No license required





Sensor Data

Handles I/O tags for data acquisition:

- Sensor voltage/
- current signals
- Limit switch ON/OFF
 status
- Alarms/buzzers
- Flow levelPressure
- Frequency
- Valve control

4

Protocols

- Modbus
- DNP3
- RESTful
- MQTT
- IEC 61850-5-104
- WASCADA

Security

Data encryption by AES-256 and access control • Whitelist

- Web service encryption by SSL
- User authorization management

Connectivity

- Active connection
- Store and forward
- OpenVPN

Pretreatment

- Scaling/calculation
- Time stamp
- Data buffering
- Quality index for data protocols



Self-Diagnosis Information

System information can be easily accessed as system tags:

- CPU loading
- Memory and storage usage
- Serial/LAN ports quality index
- Location information (GPS)
- Cellular network quality
- Hardware operating status



Equipment Status

Acquire data using various communication protocols:

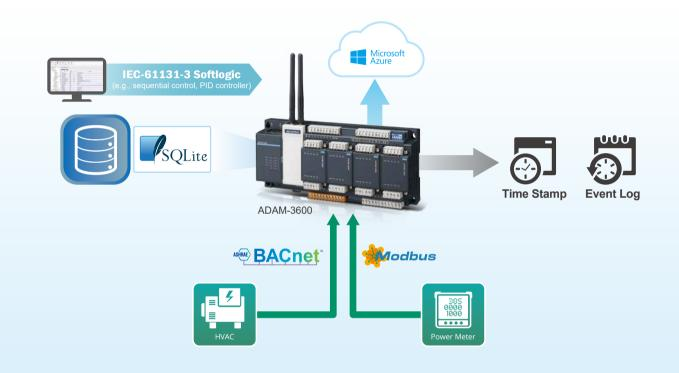
- Modbus RTU/ Modbus TCP
- PLC protocols for SIEMENS, Allen-Bradley, OMRON, etc.
- Open SDK for ASCII command

Remote Equipment Monitoring for Equipment Builders



System Requirements

Equipment builders who thrive on improving equipment efficiency understand the importance of quality data in the analysis of component status. Given the high level of energy consumption for heating and cooling, being able to monitor and control heating, ventilation, and air conditioning (HVAC) systems can have a sizable effect on operation costs. Energy controllers can be used to monitor and control HVAC systems via a mobile or cloud system. With customizable software, they also accommodate customers who require customized functionality and input assemblies as well as cloud access.



System Features

- Communication protocols: BACNet & Modbus
- Data time stamping and event logging
- Cloud solution with Microsoft Azure & MQTT

Various I/O options

Benefits

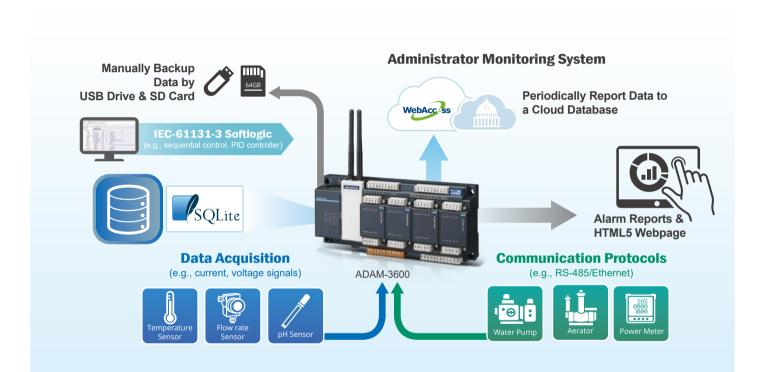
- · Compact design and customized service
- Operational technology engineers can easily establish cloud access
- Scalable I/O & Comm. interface to different projects

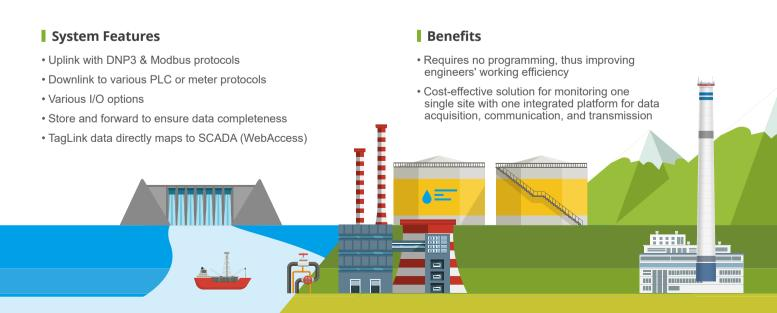
Monitoring System for Waste Water Treatment and Reclamation Infrastructure



System Requirements

The monitoring of a water pump station requires fully wireless connectivity with reliable data transmission to a surveillance center. Using PLCs to control and monitor pump stations can incur a high lifetime cost, and complex system integration procedures can be frustrating; hence, many customers prefer to use all-in-one devices for data collection and transmission as well as system monitoring and alarm reporting.

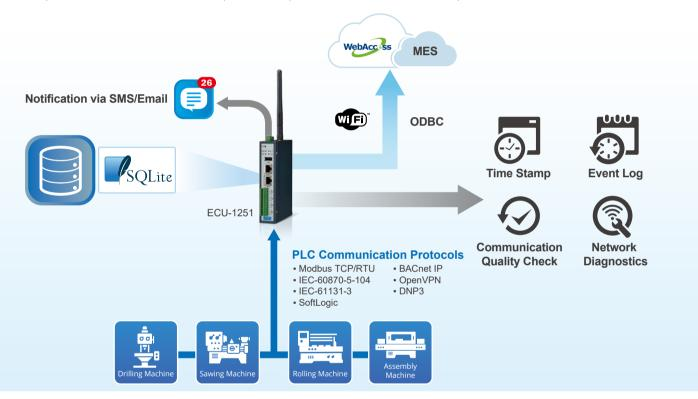




Connecting Machines & Equipment to the Cloud

System Requirements

Digitalizing factory equipment is the first step for Industry 4.0. While the transformation covers assembly, machining, and rolling workshops, production lines, and more, the variety of equipment and machines increases the complexity of the project and diversity of protocols and communication ports that are required. In this MES transformation project, the equipment was scattered and there was limited space for installation. The need for distributed, compact, wireless, and multiprotocol gateways solution was clear. The customer needed to connect PLCs to their MES for data transmission to a host computer via Wi-Fi. Due to the space limitations, the customer required a compact wireless device for data acquisition.



System Features

- Uplink with ODBC
- Data time stamping and event logging
- Downlink to PLCs using various protocols
- · Supports Wi-Fi and network diagnostics

Benefits

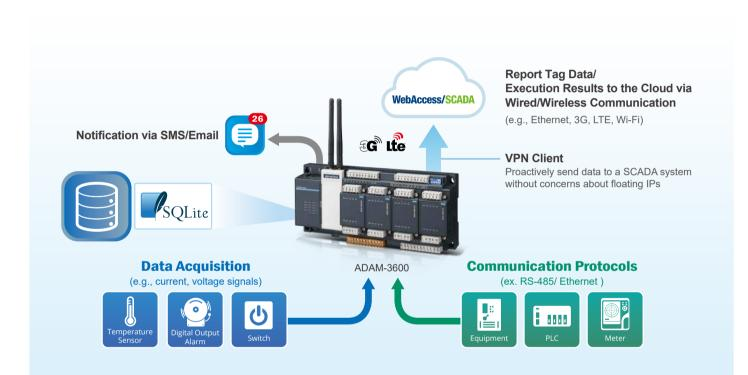
- Easy access to the MES using ODBC
- Data tagged for easy reading and comprehension
- · Cost-effective system integration solutions



Remote Facility Management Solution

System Requirements

The client required a solution that can support various types of protocols as well as event logging. To facilitate managing system problems, the customer also needed a remote terminal unit that can trigger alarm notifications via SMS or email. A system integrator will follow up this lead to provide a fully cost-effective turnkey solution that fulfills the client's requirements.



System Features

- All-in-one device for handling multiple sensors
- 3G/LTE network communication with VPN access
- Event logging for acquiring action information from remote sites
- SMS/email notification for changes of state

Benefits

· Easy to install and manage according to client requirements

- · Cost-effective for system integration and maintenance
- Integration solution from the edge to SCADA

Product Selection Guide



Model Name		ADAM-3600		
Description		Open Basis Intelligent RTU		
	CPU	Cortex A8		
	Operating system	Linux RT 3.12		
System	Programming interface	C (Linux) IEC-61131-3		
	Communication protocols	Modbus/RTU, Modbus/TCP, DNP3		
	Wireless communication protocols	GPRS, 3G, Wi-Fi, Zigbee		
	Special functions	Monitoring (iCDManager), data identification, breakpoint transmission, initiative reporting		
Serial Port	Number of ports	3		
	Туре	1 x RS-232/485, 2 x RS-485		
	Number of channels	2		
Network Port	Number of independent IP addresses	2		
	Speed	10/100 Mbps		
	IP specifications	IPv4/IPv6		
1/0	Onboard I/O	8 analog inputs, 8 digital inputs, 4 digital outputs		
1/0	Expansion slots	4		
USB	USB2.0	1		
Disalau Interface	VGA	1		
Display Interface	LED	System, serial, Ethernet, digital I/O, programmable		
Storage Interface	SD	1 x SD slot		
Operating Temperature		-40~70 °C		
Certification		CE/FCC		
Part Number		ADAM-3600-C2GL1A1E		

Expansion Module for ADAM-3600



Model	Category	Channel	Part Number
ADAM-3617	Analog input module	4	ADAM-3617-AE
ADAM-3618	Analog input module	4, thermocouple	ADAM-3618-AE
ADAM-3624	Analog output module	4	ADAM-3624-AE
ADAM-3651	Digital input module	8	ADAM-3651-AE
ADAM-3656	Digital output module	8	ADAM-3656-AE
ADAM-3613	Analog input module	4, RTD	ADAM-3613-AE

Analog Input				
Signal Input	Differential			
Sampling Rate	10 Hz			
Voltage Input	+/- 10 V, +/- 2.5 V			
Input Current	0~20 mA, 4~20 mA			
Sensor Input	Thermocouple (type J, K, T, E, R, S, B) RTD (Pt100, Pt1000, Balco 500, Ni 518)			
Resolution	16-bit			

Analog Output			
Output Voltage	0~10 V		
Output Current	0~20 mA, 4~20 mA		
Resolution	12-bit		

Digital Input			
Input Type	Sink		
Rated Voltage	12/24 VDC		
Logic "0" Voltage	0~5 VDC		
Logic "1" Voltage	11~30 VDC		

Digital Output			
Output Type	Open collect		
Output Voltage	8~30 VDC @ max 200 mA		

Product Selection



EWM-W150H2E Half-sized mini card, supports 802.11bgn

1750006043SMA(M) cable, 15 cm17500003182-dBi antenna, 11 cm



Model Name		ECU-1152TL	ECU-1251TL		
Description		Industrial Communication Gateway	Industrial Communication Gateway		
	CPU	Cortex A8	Cortex A8		
	Operating system	Linux RT 3.12	Linux RT 3.12		
System	Programming interface	C (Linux)	C (Linux)		
	Wireless communication protocols	Modbus/RTU, Modbus/TCP, IEC-60870-101/104	Modbus/RTU, Modbus/TCP, IEC-60870-101/104		
	Wireless communication	GPRS, 3G, Wi-Fi, 4G	GPRS, 3G, Wi-Fi, 4G		
	Special functions	Monitoring, data identification, breakpoint transmission, initiative reporting	Monitoring, data identification, breakpoint transmission, initiative reporting		
Or stal Data	Number of ports	6	4		
Serial Port	Туре	RS-232/485	RS-232/485		
	Number of channels	2	2		
Network Port	Independent IP number	2	2		
Network Port	Speed	10/100 Mbps	10/100 Mbps		
	IP specifications	IPv4/IPv6	IPv4/IPv6		
1/0	Onboard I/O	-	-		
1/0	Expansion slots	-	-		
USB	USB2.0	1	1		
Diaplay Interfece	VGA	-	-		
Display Interface	LED	PWR/Serial/Prog	PWR/Serial/Prog		
Storage Interface	SD	1 x micro SD slot	1 x micro SD slot		
Operating Temperature		-40~70 °C	-40~70 °C		
Certification		CE/FCC	CE/FCC		
Part Number		ECU-1152TL-R11ABE	ECU-1251TL-R10AAE		



EWMC109F601E

6-band HSPA cellular module with SIM holder

1750006264SMA(F) cable, 15 cm1750005865Dipole antenna, 11 cm



EWM-G108H01E GPS/GNSS half-sized mini PCIe card

1750006264SMA(F) cable, 15 cm17500064324.5-dBi antenna, 5 m

8	Kunshan 36-512-5777-5666	Taiwan	Taipei 886-2-2792-7818	Netherlan	ds Eindhoven 31-40-267-7000	Poland Warsaw	426-8080	USA Milpitas, CA 1-408-519-389
Vorlo	dwide O	ffices						
Grea	ter China		Asia		Europe		Americas	;
China			Japan		Germany		North America	
Toll Fre	ee	800-810-0345	Toll Free	0800-500-1055	Toll Free	00800-2426-8080/81	Toll Free	1-888-576-9668
Beijing		86-10-6298-4346	Tokyo	81-3-6802-1021	Munich	49-89-12599-0	Cincinnati	1-513-742-8895
Shang		86-21-3632-1616	Osaka	81-6-6267-1887	Düsseldorf	49-2103-97-855-0	Milpitas	1-408-519-3898
Shenz	then	86-755-8212-4222	Nagoya	81-0800-500-1055			Irvine	1-949-420-2500
Cheng		86-28-8545-0198			France		Ottawa	1-815-434-8731
Hong k	Kong	852-2720-5118	Korea		Paris	33-1-4119-4666		
			Toll Free	080-363-9494	14-1		Brazil	
Taiwan			Seoul	82-2-3663-9494	Italy		Toll Free	0800-770-5355
	-	0000 777 444			Milano	39-02-9544-961	São Paulo	55-11-5592-535
Toll Fre	-	0800-777-111 886-2-2792-7818	Singapore		Benelux & Nordics		Sao i auto	00-11-0002-000
Taiper a		886-4-2329-0371	Singapore	65-6442-1000		24 70 502 2400	Marrian	
Kaohsi		886-7-229-3600			Breda	31-76-523-3100	Mexico	
Naurisi	lung	000-7-229-3000	Malaysia				Toll Free	1-800-467-2415
			Kuala Lumpur	60-3-7725-4188	UK		Mexico City	52-55-6275-272
			Penang	60-4-537-9188	Newcastle	44-0-191-262-4844		
Midd	lle East a	nd Africa			London	44-0-870-493-1433		
wiidu	ie Lasi a	nu Annca	Thailand					
Israel		072-2410527	Bangkok	66-2-248-3140	Poland			
					Warsaw	48-22-31-51-100		
			India					
			Bangalore	91-80-2545-0206	Russia			
			Pune	91-20-3948-2075	Moscow	8-800-555-01-50		
					St. Petersburg	8-800-555-81-20		
			Indonesia					
			Jakarta	62-21-751-1939	Czech Republic			
					Ústí nad Orlicí	420-465-521-020		
			Australia					
			Toll Free	1300-308-531	Ireland			
			Melbourne	61-3-9797-0100	Oranmore	353-91-792444		



WWW.advantech.com Please verify specifications before ordering. This guide is intended for reference purposes only. All product specifications are subject to change without notice. No part of this publication may be reproduced in any form or by any means, whether electronically, such as photocopying or recording, or otherwise, without prior written permission of the publisher. All brand and product names are trademarks or registered trademarks of their respective companies. @ Advantech Co., Ltd. 2017

